Evaluation of attractive toxic sugar baits (ATSB) against Aedes aegypti (Diptera: Culicidae) in laboratory

Barbosa, D.S.¹, Rodrigues, M.M.S.² and Silva, A.A.E.^{1*}

¹Department of Biology, Federal University of Rondonia, BR 364, Km 9,5, Porto Velho, Rondonia, Brazil ²Center of Data Integration and Health Knowledge, Trobogy, Salvador, Bahia, Brasil

*Corresponding author e-mail: alealsil@unir.br

Received 1 June 2018; received in revised form 14 October 2018; accepted 26 October 2018

Abstract. Toxic baits, widely used against insect pests, are being successfully used to control mosquito vectors. In the present study, basic aspects for Attractive Toxic Sugar Baits (ATSBs) use as a control tool against Aedes aegypti including insecticide dosage, bait composition and plant application under laboratory conditions were evaluated. The Lethal Concentrations (LC 50 and 90) of boric acid (insecticide) Ae. aegypti engorgement and mortality were determined using ATSBs prepared using fruits (guava, mango and cupuaçu) and offered to mosquitoes on cotton discs and also sprayed on a Kalanchoe blossfeldiana plant. LCs of Ae. aegypti males and females did not differ significantly and varied from 0.53 to 2.46%, decreasing from 24 to 48 hours. No significant difference in the proportion of engorged male mosquitoes in ATSB (0.60) and Attractive Sugar Bait (ASB) (0.65) was found, but females engorged more on ASB (control bait) (0.80) compared to ATSBs (0.67). General mortality rate of mosquitoes in ATSB and ASB were 0.81 and 0.10 for males, respectively; 0.61 and 0.12 for females, respectively. Fruit composition affected neither engorgement nor mortality. ATSB applied on plants caused the mortality of males and females ranging from 0.75-0.87 while mortality on ASB sprayed plants varied from 0.07-0.14. Different common fruit juices and a low toxic oral insecticide are readily accepted, engorged and causes a high mortality both males and females Ae. aegypti using ATSBs. Moreover, the use of a common indoor plant in the region sprayed with ATSB under laboratory conditions leads to significant mosquito mortality.

INTRODUCTION

Vector borne diseases are a major public health threat and worldwide, some of these diseases cause millions of infections yearly (Bhatt *et al.*, 2013). According to World Health organization, more than 40% of world's population lives in areas under dengue transmission risk and yearly, more than 100 million symptomatic dengue cases are reported (WHO, 2012). Dengue is transmitted to humans by females of *Aedes* spp. mosquitoes and the species *Ae. aegypti* is the most important vector, due to its wide geographical distribution and adaptation to urban environment (Kraemer *et al.*, 2015). Furthermore, this species is also able to transmit YFV (Couto-Lima *et al.*, 2017), CHIKV (Vega-Rúa *et al.*, 2014) and ZIKAV (Enserink, 2015). Since there are no effective antivirals or affordable vaccines for DENV, CHIKV neither ZIKAV, control of *Ae. aegypti* population remains the primary tool for prevent these virus transmission and disease.

One of the methods developed for mosquito control, include an attract and kill strategy called ATSB, an abbreviation to Attractive Toxic Sugar Bait, that uses an attractant, e.g., flower accents and/or fruit juices, a phagostimulant (sugar) combined with an oral insecticide, e.g., boric acid (H_3BO_3), a low toxicity, chemically stable, oral inorganic insecticide[,] that was used in several studies with ATSBs (Xue *et al.*, 2003; Müller *et al.*, 2010; Beier *et al.*, 2012).

ATSBs exploit the feeding behavior of males and females of mosquitoes since both need sugar for survival (Foster, 1995). This methodology has been successfully applied in Israel and other countries against different mosquito vectors, such as *Culex quinquesfasciatus* (Khallaayoune *et al.*, 2013), *Ocherotatus taeniorhynchus* (Xue *et al.*, 2008), *An. sergentii* (Beier *et al.*, 2012), *Culex pipiens* (Schlein *et al.*, 2008), *Ae. albopictus* (Naranjo *et al.*, 2013), *Anopheles gambiae* (Müller *et al.*, 2010) and *Anopheles quadrimaculatus* (Xue *et al.*, 2003).

Compared with some conventional insecticide application methodologies, ATSBs have lower environmental risks, since pollinator insects that look for optical targets are not attracted to them (Müller *et al.*, 2010). Also, they can be sprayed on vegetation or suspended in simple bait stations (Xue *et al.*, 2008) and do not use contact insecticides, decreasing impact on nontarget organisms (Khallaayoune *et al.*, 2013). Thus, the present study investigated basic aspects for ATSB use as a control tool against *Ae. aegypti* including insecticide dosage, bait composition and plant application under laboratory conditions.

MATERIAL AND METHODS

Mosquito rearing

Eggs from local Ae. aegypti populations were collected with ovitraps in Porto Velho, Rondonia, Brazil and, checked for arbovirus contamination before colonization. The mosquito colony was established in December, 2015 and standard rearing methods were used to obtain adult mosquitoes used in experiments. Briefly, the eggs were transferred to containers $(30 \times 22 \times 6 \text{ cm})$ with approximately 250 ml of mineral water and fed with reptile feed (Reptolife) until pupation. The adults were kept in screened cages and fed with 10% sucrose solution in an environment at $27 \pm 2^{\circ}$ C, $70 \pm 10\%$ RU and a photoperiod of 12L: 12D (Paixão et al., 2015)18.

Boric acid (H_3BO_3) toxicity bioassays for Ae. aegypti

Boric acid was used as an insecticide due to its low toxicity and availability. The lethal concentration (LC) of boric acid was determined using the methodology adapted from WHO (2006). The mosquitoes were exposed to the boric acid solution at different concentrations (0.5, 0.7, 0.8, 0.9, 1% 1.5 and 2%) dissolved in 10% sucrose and 3% food dye. A solution of 10% sucrose was used as a control. Cotton discs were soaked with each of the treatments and placed on the top of a screened cup (500ml) (13cm height and 9cm diameter) each containing 25 sugar deprived mosquitoes for 24 hours. The experiments were performed with both males and females, separately, aged from two and five days old. Mosquitoes were fed in the boric acid solution for four hours. After that, only engorged mosquitoes (≈ 20 individuals) were used in the experiments and mortality was recorded after 24 and 48h. Bioassays were performed with four replicates and the experiment was repeated four times with four different mosquito generations.

The Lethal Concentrations (50 and 90%) of Boric Acid to *Ae. aegypti* were calculated using Probit Analysis (Minitab 17; Minitab Inc). This analysis is used to determine the average lethal concentration required to kill 50% of the population (LC50) and 90% of the population (LC90).

Attractive Toxic Sugar Bait (ATSB)

The ATSBs were prepared with three different fruits: mango (Mangifera indica), guava (*Psidium guajava*) and cupuaçu (Theobroma grandiflorum), according to the methodology adapted from Muller et al. (2010). Mango and guava commonly planted fruits in the backyards of houses in the studied region and fruits are found in abundance during the periods of greatest Ae. aegypti infestation. Cupuaçu is rich in volatile substances and typical of the northern region of Brazil. Mango and guava baits were prepared using fruit concentrates and water in a 3:1 ratio. For the cupuaçu baits, commercial pulp was used in a 1:1 ratio. Brown sugar (15%) and a green food dye (3%)

were added to these solutions. The mixtures were fermented in closed containers for 48 hours. Boric acid was then added at twice the concentration of that determined in the toxicity tests (4%) (WHO, 2006). The control was formulated without addition of the insecticide (ASB).

Effect of ATSBs on engorgement and mortality

The effect of ATSBs with different fruits was evaluated in the engorgement and mortality of mosquitoes following the methodology adapted from Stewart et al. (2013). The baits (ATSB and ASB) were offered to the mosquitoes on cotton discs saturated with 5 ml of the solution and placed on the top of screened cups (300 ml) (11cm height and 9 cm diameter). Ten replicates with ten mosquitoes both males and females, separately, aged between two to seven days old were used for each treatment (ATSB) and control (ASB). After 24 hours, the number of engorged and dead mosquitoes was recorded. Mosquitoes engorged with baits were identified observing the dye in their abdomen under a stereomicroscopy.

Effect of ATSBs sprayed in plants

The methodology used in the experiment with plants was adapted from Xue et al. (2006). The experiment was performed in a room (6.75 m/4.95 m) and daily temperature varied from 25-30°C. Four screened cages (57cm/39cm/33cm) were placed inside the room, each containing a Kalanchoe blossfeldiana plant, a low cost, highly available in plant shops and used commonly as an indoor plant in Brazil. The plants had their flowers removed and were sprayed with 50 ml of ATSB with different fruits in their formulation, i.e., mango, guava and cupuaçu. A control plant was sprayed with a mango ASB. One hour after applying the solution in the plants, 200 mosquitoes (1:1 sex ratio) from two to seven days old were released in each cage. Mortality of the mosquitoes in each treatment was measured after 48h. The experiment was repeated four times, using different mosquito generations.

Data analysis

The bioassays were analyzed using generalized linear models (GLM) with binomial distribution. The mean proportion of dead mosquitoes was considered to be the response variable (y) and bait type the explanatory variable (x). In addition, the type of fruit used to make the bait was included in the models. All models had their adjustments checked using waste analysis. The analyses were done in R 3.2.3 (R Development Core Team 2015).

RESULTS

Lethal Concentrations (CLs)

No differences were observed in the LC50 and LC90 between *Ae. aegypti* males and females after 24 and 48 hours. However, LC 50 decreased up to 50% after 48 hours of exposure compared to 24 hours and up to 20% between the observed intervals (24h and 48h) for LC 90 (Table 1).

ATSB engorgement and mosquito mortality

The mean proportion of engorged males was (0.65; SE 0.22) in ASB and (0.60; SE 0.24) in ATSB, with no significant difference (p> 0.05) (Figure 1A). For females, the mean proportion of engorged mosquitoes differed significantly between ASB (0.80; SE 0.19) and ATSB (0.67; SE 0.19) (Figure 1B). No significant (p> 0.05) differences were found in the engorgement of either males or females using different fruits.

General mortality was significantly different between treatments with and without the insecticide for male in ATSB $(0.81; \text{SE}\ 0.08)$ and in ASB $(0.10; \text{SE}\ 0.19)$ and females in ATSB $(0.61; \text{SE}\ 0.06)$ and in ASB $(0.12; \text{SE}\ 0.17)$ and also between sexes (P<0.05). Fruit composition of the ATSBs did not affect male (Figure 2A) and females (Figure 2B) mortality.

	24h			
	LC 50 (%)	C.I. (low-up)	LC 90%	C.I. (low-up)
Males	1.15	1.09-1.19	2.02	1.94-2.13
Females	1.08	1.03-1.13	2.46	2.25 - 2.74
	48h			
	LC 50 (%)	C.I. (low-up)	LC 90%	C.I. (low-up)
Males	0.57	0.51-0.61	1.67	1.54-1.83
Females	0.53	0.48 - 0.58	1.81	1.62 - 2.10

Table 1. Lethal concentrations (LC) of boric acid for $Aedes \ aegypti$ males and females at 24 and 48h intervals

C.I. = Confidence Interval; low = lower limit, up = upper limit.

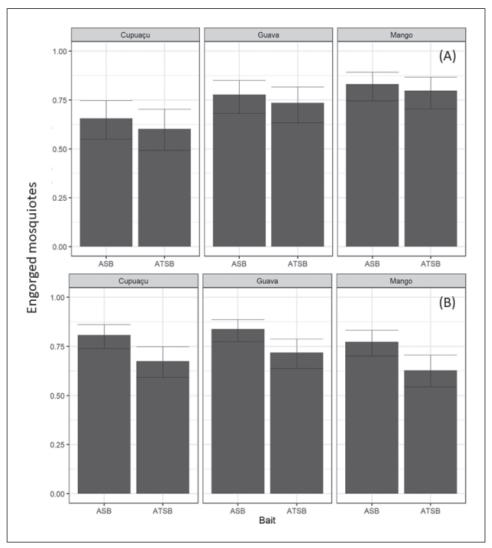


Figure 1. Proportion of engorgement of *Aedes aegypti* (A) males and females (B) with ASB and ATSB prepared with different fruits (i.e. mango, guava and cupuaçu) (means \pm SE in 10 replicates, each containing 10 mosquitoes).

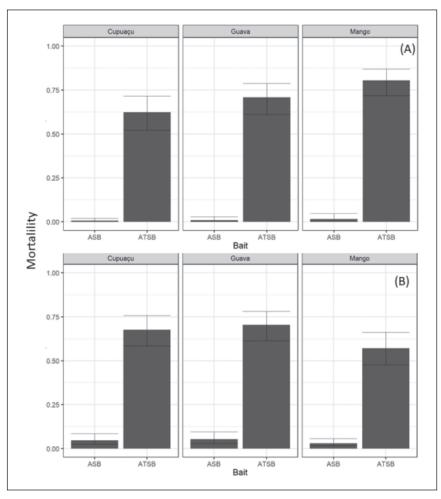


Figure 2. Mean mortality of *Aedes aegypti* (A) males and females (B) with ASB and ATSB prepared with different fruits (i.e. mango, guava and cupuaçu) (means \pm SE established in 10 replicates, each containing 10 mosquitoes).

Effect of ATSBs applied in plants

There was a difference in mortality between groups of ATSBs and the ASB in both sexes. In ASBs, the mean mortality was 0.10 (CI 95% 0.07–0.14). When the insects were added to the cages containing ATSBs prepared with different fruits, mortalities were 0.75 (CI 95% 0.71–0.80) in the ATSB with mango, 0.82 (CI 95% 0.77–0.82) in cupuaçu and 0.87 (CI 95% 0.84–0.90) in guava.

Comparing the estimated mortality of mosquitoes in treatments with ATSBs prepared with the different fruits for both males and females, only ATSBs with mango differed significantly from those with guava (Figure 3A and 3B).

DISCUSSION

The LC50 for *Ae. aegypti* males (Table 1) was almost seven times higher than that found for *Aedes albopictus* males and almost four times that found for the species *Culex nigripalpus* and *Anopheles quadrimaculatus* (Xue *et al.*, 2003). This difference in toxicity may be related to the detoxification potential of insecticides of this species that undergoes high selection pressure due to insecticide application in the urban environment (WHO, 2014), and probably by other pollutants since *Ae. aegypti* are now found even in cesspits (Gil *et al.*, 2015).

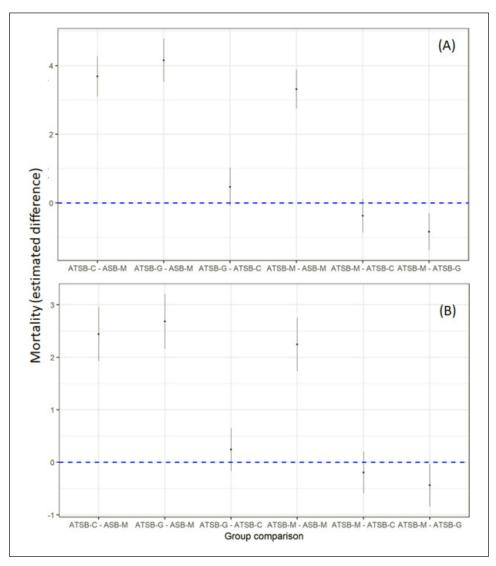


Figure 3. Mean mortality of *Aedes aegypti* (A) males and (B) females after feeding on plants sprayed with ATSB with different fruits (i.e., mango, guava and cupuaçu) and ASB (mango) (means \pm SD established in 4 replicates, each containing 200 mosquitoes with a 1:1 sex ratio). Letters after ATSB or ASB indicate the fruit, i.e., M=mango, G=guava and C=cupuaçu. Vertical lines that touch the blue line indicate non-significant difference between group pairs (p >0.05).

Boric acid toxicity to males and females of Ae. aegypti was similar (Table 1), differently, Xue et al. (2003) related that males of Ae. albopictus, Cx. nigripalpus and An. quadrimaculatus were more susceptible to boric acid than females. Despite that, boric acid lethal concentrations (LCs) for Ae. aegypti decreased with exposure time (Table 1) corroborating the data of these authors. In the present study, fruit juices evaluated did not seem to affect bait consumption (engorgement) or toxicity of *Ae. aegypti*. Actually, mango and/or guava were routinely used in their ATSB formulation for other mosquito species (Müller *et al.*, 2010; Naranjo *et al.*, 2013), but Cupuaçu, a common odour rich fruit from the northeastern Brazilian region (Quijano & Pino, 2007) had not yet been reported to be used in toxic baits.

Ae. aegypti males ingest the ATSB and ASB baits in the same proportion (Figure 1A and 1B), but the number of engorged females in ATSB was lower than that found in ASB (Figure 1B). Similar results were found for An. arabiensis females using the same insecticide (Stewart et al., 2013). Despite of the differences between the proportion of engorged Ae. aegypti mosquitoes in the two treatments, i.e. ATSB and ASB, boric acid engorgement was still higher than other insecticides, e.g. chlorfenapyr and tolfenpyrad, for the mosquitoes An. gambiae (almost three times higher) for An. arabiensis (almost twice as high) (Stewart et al., 2013).

Concentrations of boric acid up to 4% did not inhibit the ingestion of the baits by *Ae. aegypti* (Figure 1). Differently, at dosages of 4 and 5%, boric acid decreased the ingestion of baits by the domestic fly, *Musca domestica* (Hogsette & Koehler, 1994) and the fire ant, *Solenopsis invicta* (Klotz *et al.*, 1997).

ATSB applied on Kalanchoe bloss*feldiana*, resulted in significant mortality of Ae. aegupti under laboratory conditions (Figure 3). Toxic baits can be used in different ways, including vegetation spraying, fences or bait stations and mosquito biology and behavior, such as endophily and/or anthropophily, resting habitats are also important for choosing the bait application methodology, e.g., a reduction in the An. gambiae population by 90% of females and 93% of males when they used ATSBs within residences in a village (Qualls et al., 2015) and bait stations placed at the entrance to cisterns used as breeding sites and resting places for Anopheles claviger reduced its population to less than one tenth of its original size (Muller & Schlein, 2008).

Ae. aegypti is an endophilic species, thus the use of baits placed inside homes protected from external climatic conditions and the identification of preferred plant species for resting and feeding, might increase the effectiveness of ATSB. Moreover, bait stations placed indoors may reduce application rate and increase boric acid persistence (Xue *et al.*, 2011). Finally, only the acute toxicity of boric acid to Ae. aegypti was studied, but sublethal effects of this insecticide affected reproduction of Ae. albopictus (Ali et al., 2006) and the German cockroaches during the first gonotrophic cycle (Kilani-Morakchi et al., 2009). Thus, the sublethal effect of boric acid at concentrations used in ATSBs for Ae. aegypti may also affect mosquito fecundity and fertility contributing to reduction of this vector population.

CONCLUSION

ATSBs using different common fruit juices in western Amazon and a low toxic oral insecticide are readily accepted, engorged and causes a high mortality both males and females *Ae. aegypti*. Moreover, the use of a common indoor plant in the region, *Kalanchoe blossfeldiana*, sprayed with ATSB under laboratory conditions leads to significant *Ae. aegypti* mortality.

Acknowledgments. This study was carried out with funding from Coordenação de Aperfeiçoamento de Pessoal de Nível Superior (CAPES). The authors thank A. Dias, G. Costa and the staff from Laboratório de Bioecologia de Insetos for their collaboration.

REFERENCES

- Ali, A., Xue, R.D. & Barnard, D.R. (2006). and reproduction of Aedes (Stegomyia) albopictus. Journal of the American Mosquito Control Association 22: 464-468.
- Beier, J.C., Müller, G.C., Weidong, G.U., Arheart, K.L. & Schlein, Y. (2012). Attractive toxic sugar bait (ATSB) methods decimate populations of *Anopheles* malaria vectors in arid environments regardless of the local availability of favored sugar-source blossoms. *Malaria Journal* 11: 31.
- Bhatt, S., Gething, P.W., Brady, O.J., Messina, J.P., Farlow, A.W. & Moyes, C.L. (2013). The global distribution and burden of dengue. *Nature* **496**: 504-507.

- Couto-Lima, D., Madec, Y., Bersot, M.I., Campos, S.S., Mota, M.A. & Santos, F.B. (2017). Potential risk of re-emergence of urban transmission of Yellow Fever virus in Brazil facilitated by competent *Aedes* populations. *Scientific Reports* **7**: 4848.
- Enserink, M. (2015). An obscure mosquitoborne disease goes global. *Science* **350** (6264):1012-1013.
- Foster, W.A. (1995). Mosquito sugar-feeding and reproductive energetics. *Annual Review Entomology* **40**: 443-474.
- Gil, L.H.S., Katsuragawa, T.H., Lima, A.A., Tada, M.S., Ozaki, L.S. & Julião, G.R. (2015). Rudimentary cesspits as breeding sites for *Aedes aegypti* in urban areas of Northern Brazil. *Revista Pan-Amazônica de Saúde* 6: 73-80.
- Hogsette, J.A. & Koehler, P.G. (1994).
 Repellency of aqueous solutions of boric acid and polybor 3 to house flies (Diptera: Muscidae). *Veterinary Entomology* 87(4): 1033-1037.
- Khallaayoune, K., Qualls, W.A., Revay, E.E., Allan, S.A., Arheart, K.L., Kravchenko, V.D., Xue, R.D., Schlein, Y., Beier, J.C. & Muller, G.C. (2013). Attractive toxic sugar baits: control of mosquitoes with the lowrisk active ingredient dinotefuran and potential impacts on nontarget organisms in Morocco. *Environmental Entomology* 42: 1040-1045.
- Kilani-Morakchi, S., Aribi, N. & Soltani, N. (2009). Activity of boric acid on *German* cockroaches: Analysis of residues and effects on reproduction. *African Journal* of *Biotechnology* 8: 703-708.
- Klotz, J.H., Vail, K.M. & Williams, D.F. (1997). Toxicity of a boric acid-sucrose water bait to Solenopsis invicta (Hymenoptera: Formicidae). Journal of Economic Entomology 90: 488-491.
- Kraemer, M.U.G., Sinka, M.E.K., Duda, A., Mylne, A.Q.N., Shearer, F.M. & Brady, O.J. (2015). The global compendium of *Aedes aegypti* and *Ae. Albopictus occurrencia*. *Scientific Data* **2**: 150035.
- Müller, G.C. & Schlein Y. (2008). Efficacy of toxic sugar baits against adult cisterndwelling Anopheles claviger. Transactions of the. Royal Society of Tropical Medicine and Hygiene 102: 480-484.

- Müller, G.C. & Schlein Y. (2011). Different methods of using attractive sugar baits (ATSB) for the control of *Phlebotomus papatasi*. Journal of Vector Ecology 36: S64-S70.
- Müller, G.C., Beier, J.C., Traore, S.F., Toure, M.B., Traore, M.M., Bah, S., Doumbia, S. & Schlein, Y. (2010). Successful field trial of attractive toxic sugar bait (ATSB) plant-spraying methods against malaria vectors in the *Anopheles gambiae* complex in Mali. West Africa *Malaria Journal* 9(1): 210.
- Müller, G.C., Beier, J.C., Traore, S.F., Toure, M.B., Traore, M.M., Bah, S., Doumbia, S. & Schlein, Y. (2010). Field experiments of *Anopheles gambiae* attraction to local fruits/seedpods and flowering plants in Mali to optimize strategies for malaria vector control in Africa using attractive toxic sugar bait methods. *Malaria Journal* 9: 262.
- Naranjo, D.P., Qualls, W.A., Muller, G.C., Samson, D.M., Roque, D., Alimi, D.T., Arheart, K., Beier, J.C. & Xue, R.D. (2013) Evaluation of boric acid sugar baits against *Aedes albopictus* (Diptera: Culicidae) in tropical environments. *Parasitology Research* 12: 1593-1587.
- Paixão, K.S., Pereira, I.C., Bottini, L.L.A., Vilela, E.F. & Eiras, A.E. (2015). Volatile semiochemical-conditioned attraction of the male yellow fever mosquito, *Aedes aegypti*, to human hosts. *Journal of Vector Ecology* **40**(1): 1-6.
- Qualls, W.A., Müller, G.C., Traore, S.F., Traore, M.M., Arheart, K.L. & Doumbia. (2015).
 Indoor use of attractive toxic sugar bait (ATSB) to effectively control malaria vectors in Mali, West Africa. *Malaria Journal* 14: 301.
- Quijano, C.E. & Pino, J.A. (2007). Volatile compounds of copoazú (Theobroma grandiflorum Schumann) fruit. Food Chemistry 104: 1123-1126.
- Schlein, Y. & Müller, G. (2008). An approach to mosquito control: using the dominant attraction of flowering *Tamarix jordanis* trees against *Culex pipiens*. *Journal of Medical Entomology* **45**: 384-390.

- Stewart, Z.P., Oxborough, R.M., Tungu, P.K., Kirby, M.J., Rowland, M.W. & Irish,S.R. (2013). Indoor application of attractive toxic sugar bait (ATSB) in combination with mosquito nets for control of pyrethroid-resistant mosquitoes. *PLoS One* 8 (E84168): 1-7.
- Vega-Rúa, A., Zouache, K., Girod, R., Failloux,
 A.B. & Lourenço-de-Oliveira, R. (2014)
 High level of vector competence of *Aedes* aegypti and *Aedes albopictus* from ten
 American countries as a crucial factor in the spread of Chikungunya virus. *Journal of Virology* 88(11): 6294-6306.
- World Health Organization. (2006). Guidelines for testing mosquito adulticides for indoor residual spraying and treatment of mosquito nets. Available: [http:// apps.who.int/iris/bitstream/10665/ 69296/1/WHO_CDS_NTD_WHOPES_ GCDPP_2006.3_eng.pdf]
- World Health Organization. (2012). Global Strategy for Dengue Prevention and Control 2012-2020. Available: [http:// apps.who.int/iris/bitstream/10665/ 75303/1/9789241504034_eng.pdf.]

- World Health Organization. (2014). Management of insecticide resistance among vectors of public health importance: report of the ninth meeting of the Global Collaboration for Development of Pesticides for Public Health. Available: [http://apps.who.int/iris/bitstream/10665/ 145673/1/9789241508247_eng.pdf].
- Xue, R.D. & Barnard, D.R. (2003). Boric acid bait kills adult mosquitoes (Diptera: Culicidae). Journal of Economic Entomology 96: 1559-1562.
- Xue, R.D., Ali, A., Kline, D.L. & Barnard, D.R. (2008). Field evaluation of boric acid and fipronil-based bait stations against adult mosquitoes. *Journal of the American Mosquito Control Association* 24: 415-418.
- Xue, R.D., Kline, D.L., Ali, A. & Barnard, D.R. (2006). Application of boric acid baits to plant foliage for adult mosquito control. *Journal of the American Mosquito Control Association* 22: 497-500.
- Xue, R.D., Müller, G., Kline, D.L. & Barnard, D.R. (2011). Effects of application rate and persistance of boric acid sugar baits applied to plants for control of Aedes albopictus. Journal of the American Mosquito Control Association 27: 56-60.